# Working with Students with Anxiety in the Classroom



Brought to you by the

Boone County Schools Mental Health Coalition





## **Continuum of Care**

Prevention / Promotion

**Early Intervention** 

**Treatment** 

#### **Optimal Well-Being**

Occasional to mild stress; no impairment

#### **Emotional Concerns**

Mild to moderate distress; mild or temporary impairment

#### **Mental Illness**

Marked distress; moderate to disabling or chronic impairment

## Teacher's Roles in Mental Health



## Teacher's Roles in Mental Health

#### **Observer:**

Watch for signs and symptoms



#### **Catalyst:**

Referral to School Counselor, speak to the student, talk to parents



#### **Team Member:**

Follow-up, provide feedback on progress

## **Making a Referral**

- Refer to School Counselor, Outreach Counselor, or Intervention Team
- Mention the behaviors and/or symptoms you notice (specifics!)
  - Frequency: how often is it occurring?
  - Intensity: to what degree is it occurring?
  - Duration: how long does it last?
  - Impact: how does this impact functioning?
- Response should match the severity
- Be the catalyst and take action using your schools individualized referral process!

## **Discussion on Referrals**

- What is working well with your schools referral process?
- What questions or concerns do you have regarding your referral process?
- How do you follow-up on referrals?

## Confidentiality

- Confidentiality is crucial to maintaining a trusting teacher-student relationship
- Treat mental health information as private unless it violates the limits of confidentiality
  - Limits are related to safety
  - Let student know you will break confidentiality
  - Always share with School Counselor or in collaboration
- Focus on voicing concern regarding symptoms rather than diagnosis

## **Risk and Protective Factors**

- Most major youth mental health problems are rooted in four environmental circumstances:
  - 1) Toxic life events
  - 2) Limited opportunities to learn and practice prosocial behaviors and socio-emotional skills
  - 3) Unstructured, unpredictable environments
  - 4) Absence of adult supervision
- Nurturing environments at home and school counter these risk factors and can prevent mental disorders.

## **Fostering Resilience**



#### **Protective Factors**

- Caring adults
- Genuine youth-adult relationships
- Self-regulation skills
- Opportunities for involvement
- Academic achievement
- Effective parenting
- Physical and psychological safety
- Positive expectations and effective classroom management

#### Risk Factors

- Poverty
- Problems in community environment
- Problems in family environment
- Abuse and neglect
- History of behavior problems
- Low parent education
- Negative behavior and experiences
- Violence in school

# **Student-Teacher Rapport**

 Rapport between a student and teacher is vital because this supportive relationship with an adult can have a significant positive impact on the student's academic functioning

Difficult students cause burnout and stress

Important to be a positive role model for these difficult students

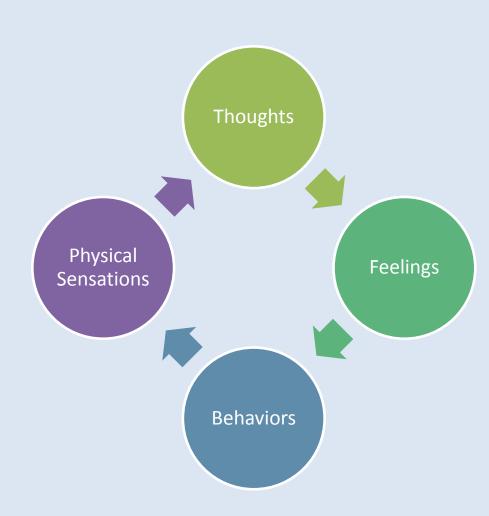
# **Building Rapport with Challenging Students**

- Consistently make an effort to learn who they are outside of school
- Set expectations & enforce classroom rules positively
- Be patient and calm during interactions with the student
- Seek opportunities to individualize instruction
- Use positive & appropriate language
- Match your words with your non-verbal language
- Use I-centered statements
- Pair criticism with praise
- Use active listening to facilitate communication with the student

# **ANXIETY PROBLEMS**

# What is Anxiety?

- Anxiety is a psychological and physiological response that includes one's feelings (i.e. discomfort, fear or worry), behaviors (avoiding or withdrawing), and physical sensations (sweating, increased heart rate, shallow breathing, etc).
- Demonstrating excessive distress out of proportion to the situation: crying, physical symptoms, sadness, anger, frustration, hopelessness, embarrassment



# Some Anxiety is NORMAL!

Anxiety is an essential developmental process that prepares children to navigate difficult situations.



Age	Fear
5 years	Wild animals, bodily injury, dark,
-	strangers, separation from parent
6 years	Ghosts, monsters, witches, dark being
	alone, thunder and lightening
7 years	Dark, monsters, storms, being lost,
	kidnapping, being alone
8 years	Dark, strangers (kidnapper, robber),
	guns or weapons, being alone, animals
9 years	Dark, being lost, bad dreams, bodily
	harm or accident, being alone
10 years	Dark, people, bad dreams, punishment,
	strangers
11 years	Dark, being alone, bad dreams, being
	hurt by someone, being sick, tests,
	grades
12 years	Dark, punishment (being in trouble, bad
	grades), being alone, being hurt or
	taken away, tests, grades
13 years	Crime, being hurt or kidnapped, being
	alone, war, bad grades, tests,
	punishment
14+ years	Failure at school, personal relations,
	war, tests, sex issues (pregnancy,
	AIDS), being alone, family concerns

Robinson III, E., & Rotter, J. (1991). Children's fears: Toward a preventative model. *School Counselor*, 38(3), 187.

# Signs to Look for:

- 1. Out of proportion to the demands of the situation
- 2. Cannot be explained or reasoned away
- 3. Beyond voluntary control
- 4. Leads to avoidance of the feared situation
- 5. Persists over an extended period of time
- 6. Maladaptive
- 7. Not age or stagespecific

## **Types**

### Generalized Anxiety Disorder

Extreme worry, tense, self-conscious, strong need for reassurance

#### Phobias

Unrealistic and excessive fear of objects or experiences

#### Panic Disorder

 Attacks consisting of intense fear, elevated heartrate, dizziness, and nausea

### Obsessive Compulsive Disorder

Repetitive thoughts and behaviors

#### Post-Traumatic Stress Disorder

 Triggered by an event—PTSD can produce strong memories, flashbacks, or problematic thoughts

# School-Specific Anxiety: School Refusal

## Signs & Symptoms:

- Complain of physical symptoms shortly before it is time to leave for school
- Frequent requests to visit school nurse
- Physical symptoms: headaches, stomachaches,

nausea, or diarrhea.

- Tantrums
- inflexibility
- Avoidance
- Defiance



# School-Specific Anxiety: Test Anxiety

### <u>Causes</u>

- Fear of failure
- Lack of preparation
- Poor test history

### Signs & Symptoms



- **Physical symptoms:** Headache, nausea, diarrhea, excessive sweating, shortness of breath, rapid heartbeat, light-headedness and feeling faint can all occur. Test anxiety can lead to a panic attack, which is the abrupt onset of intense fear or discomfort in which individuals may feel like they are unable to breathe or having a heart attack.
- **Emotional symptoms:** Feelings of anger, fear, helplessness and disappointment are common emotional responses to test anxiety.
- **Behavioral/Cognitive symptoms:** Difficulty concentrating, thinking negatively and comparing yourself to others are common symptoms of test anxiety.

# Long term Effects of Anxiety

- Research shows that untreated students with anxiety disorders are
  - at higher risk to perform poorly in school
  - miss out on important social experiences
  - engage in substance abuse

# **Gender Variations of Anxiety**

- Females are twice as likely to suffer from panic disorder or social phobia compared to males
- Females face a slightly higher risk for specific phobia
- Females are more likely than males to be victims of physical or mental abuse, a known risk factor for PTSD
- Females report more somatic symptoms
- In males, anxiety often appears as irritability and externalizing behaviors (i.e. behavior problems in school)

### **Behaviors**

- Reassurance seeking
- Avoidance
- Checking or rituals
- Hyperventilating
- Physical complaints
- Perfectionism

## Thoughts

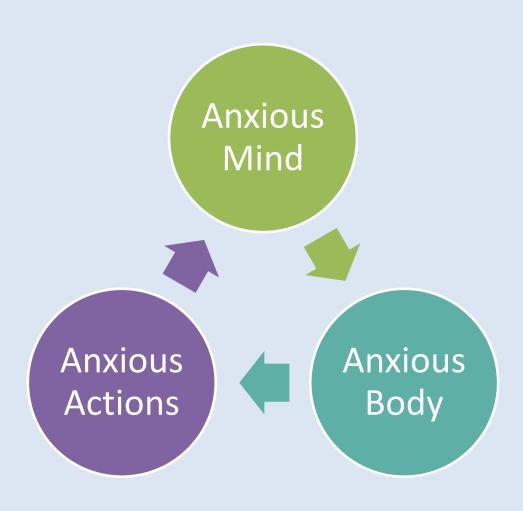
- Catastrophic thinking
- Something's wrong
- Something bad will happen
- I'm helpless

# What Does Anxiety Look Like?

## Feelings/ Physiology

- Fear, worry, apprehension
- Physical reactions (racing heart, sweat, shaking, muscle tension)

# The Worry Wheel



# Interventions for Anxiety: How Teachers Can Help!



## **Promoting Calm Behaviors**

#### **Anxious Actions/Behaviors**

- Reassurance seeking
- Avoidance
- Checking or rituals
- Hyperventilating
- Physical complaints
- Perfectionism

#### **Promote Calm Actions/Behaviors**

- Structured, predictable environments
- Model and reinforce "strong voice"/"strong body"
- Teach self-calming skills (deep breathing, imagery)
- Extinguish reassurance seeking, physical complaints
- Encourage and reward small risk taking
- Provide opportunities for social/academic success
- Implement social skills/resiliency curriculum
- Foster positive peer and adult relationships
- Provide academic supports and accommodations
- Involve parents

## **Promoting Calm Thoughts**

Anxious Thoughts	Promote Calm Thoughts
<ul> <li>Catastrophic thinking</li> <li>Something's wrong</li> <li>Something bad will happen</li> <li>I'm helpless</li> </ul>	<ul> <li>Distraction!</li> <li>Give simple coping statements</li> <li>Model and reinforce positive and adaptive thinking</li> <li>Use cognitive modeling strategies</li> <li>Teach self-praise skills</li> <li>Support self-efficacy ("you can do this")</li> <li>Encourage recall of success and mastery experiences</li> <li>Provide label for child's experience</li> </ul>

("you're having fun")

Implement resiliency curriculum

## **Relaxation Skills**

What are Relaxation Skills?

Mindfulness

Progressive Muscle Relaxation

Deep Breathing

Belly Breathing Guided Imagery

# Relaxation Skills (cont.)

- What Relaxation Skills are <u>NOT</u>:
  - Mindfulness and some practices such as yoga were derived from religious practices
  - We are not speaking to you about religious practices
  - All relaxation skills are void of religious wording
- Preliminary evidence for use of practices in schools with <u>students</u>
  - Decrease in stress & anxiety
  - Decrease in absenteeism
  - Increase in executive functioning skills
  - Associated with emotion regulation

# Relaxation Skills Implementation

- Who: All Teachers/All Classrooms
- What: Relaxation Skills strategies provided (Menu of Options)
- When: Daily (Start of Day, When Return from Lunch & <u>Flexible</u>
  - Examples transitions, during difficult times (break)
- Where: Wherever Works Best!
  - Examples classroom, gym, outside, etc.

# Relaxation Resources: Go Noodle

- Categories → Calming
- Channels:
  - Maximo Channel Yoga <a href="https://app.gonoodle.com/channels/maximo">https://app.gonoodle.com/channels/maximo</a>
  - Flow Channel Mindfulness Exercises
     <a href="https://app.gonoodle.com/channels/flow">https://app.gonoodle.com/channels/flow</a>
  - Empower Channel Mind/Body https://app.gonoodle.com/channels
  - Think About It Reflectionshttps://app.gonoodle.com/channels/think-about-it

## Deep Breathing or Belly Breathing

- Gives the body energy and delivers oxygen throughout the body
- Breathe from the diaphragm; not chest

#### YouTube Resources:

- https://www.youtube.com/watch ?v=Uxbdx-SeOOo
- https://www.youtube.com/watch ?v= mZbzDOpylA



## Progressive Muscle Relaxation

- Involves tensing and then relaxing different muscles in the body
- Helps students learn difference between being tense and feeling relaxed

Example – Hands and Arms

#### » YouTube Resources:

- https://www.youtube.com/watch?v =aaTDNYjk-Gw
- https://www.youtube.com/watch?v =UPQak4vxoRE

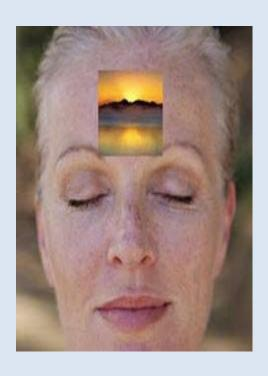


# **Guided Imagery**

- Uses visualization and imagination to bring awareness to the mind-body connection
- Takes students on a journey/experience

#### YouTube Resources:

- https://www.youtube.com/watch?v=vlv6Y1tq1sQ
- https://www.youtube.com/watch?v=KF52 txZvUsA



# Other Helpful Websites

http://kidsrelaxation.com/

http://move-with-me.com/

 Youtube Channel – GoZen -<u>https://www.youtube.com/user/gozenonline</u>
 ne


# **Simple Coping Statements**

- I can do this.
- Anxiety won't hurt me.
- Feeling tense is normal.
- I can tolerate this.
- This feeling will pass.
- It is okay to make mistakes.
- Facing my fears will help them go away.

## **Helpful Phrases**

- I am here for you. You are safe.
- This feels scary AND you are staying calm.
- What calming tool do you want to use?
- What do you need from me?
- Let's take a deep breath together.
- This feeling will pass.

# **Mood Ratings**



#### How Big is My Problem?



#### Emergency

You definitely need help from a grownup (fire, someone is hurt and needs to go to the hospital, a car accident, danger).



4

#### Gigantic problem

You can change with a lot of help (getting lost, hitting, kicking, or punching a friend, throwing or breaking things, bullying).



3

#### Big problem

You can change with some help (someone is mean to you or takes something that is yours, a minor accident, needing help calming down).



2

#### Medium problem

You can change with a little help (feeling sick, tired, or hungry, someone bothering you, being afraid, needing help).



1

#### Little problem

You can change with a little reminder (not being line leader, not winning a game, not taking turns, making a mess).



0

#### Glitch

You can fix yourself (changing clothes, cleaning up toys, forgetting favorite toy or blankie).

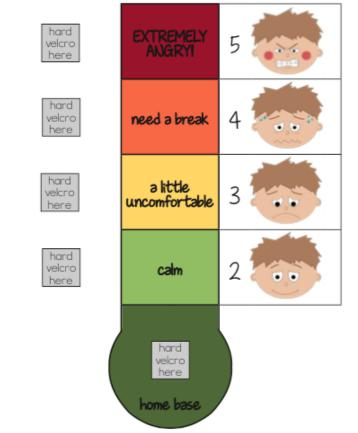


# **Mood Ratings (cont.)**



## FEELING ANGRY

When I am feeling angry, I can communicate my feelings to an adult.



S. Our. Phys. Co. position

# **Helpful Apps**

## Primary/Elementary:

- Breathe, Think, Do with Sesame
- Breathing Bubbles
- Smiling Mind



## **School Refusal Interventions**

- Assess the student's motivation for avoidance: is it <u>reactive</u> or <u>proactive</u>?
- Schedule a brainstorm meeting with all involved parties: school administration, teachers, school counselor, outside therapist, parent and child (if age appropriate).
- Behavior contracts for attending school that provide positive reinforcement (contingent on attendance).

# Beyond the Classroom: Making a Referral

- Refer to School Counselor, Outreach Counselor, or Intervention Team
- Mention the behaviors and/or symptoms you notice (specifics!)
  - Frequency: how often is it occurring?
  - Intensity: to what degree is it occurring?
  - Duration: how long does it last?
  - Impact: how does this impact functioning?
- Response should match the severity
- Be the catalyst and take action using your schools individualized referral process!

## **Discussion on Referrals**

- What is working well with your schools referral process?
- What questions or concerns do you have regarding your referral process?
- How do you follow-up on referrals?

# Questions?



## **Contact Info:**

## Becca Williams, MSW, LMSW

Boone County Schools Mental Health Coalition (573) 475-4224

williamsrebe@missouri.edu